




YANMAR

MARINE DIESEL ENGINES

Yanmar Saildrive SD60 Series



Yanmar Saildrive Type	SD60
Reduction gear system	Constant mesh gear with wet type multi-disc clutch
Reduction ratio [fwd/asn]	2.23/2.23 2.49/2.49
Direction of rotation	Clockwise & counter clockwise
[propeller shaft - fwd]	viewed from flywheel side
Dry weight Saildrive	44 kg [97 lbs]





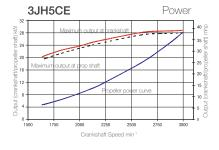


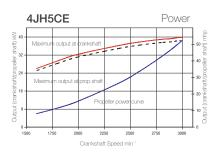


Engine Model	3JH5CE x SD60	
Configuration	4-stroke, vertical, water-cooled diesel engine	
Maximum output at crankshaft	* 28.7 kW@3000 rpm [39 mhp@3000 rpm]	
Continuous rating output at crankshaft	26.7 kW@2907 rpm [36.3 mhp@2907 rpm]	
Displacement	1.64 ltr [100 cu in]	
Bore x stroke	88 mm x 90 mm [3.46 in x 3.54 in]	
Cylinders	3	
Combustion system	Direct injection	
Aspiration	Natural aspiration	
Starting system	Electric starting 12V - 1.4 kW	
Alternator	12V - 120A	
Cooling system	Fresh water cooling	
Lubrication system	Enclosed, forced lubricating system	
Lubrication oil for Saildrive	15W40	
Direction of rotation [propeller]	Counterclockwise viewed from flywheel side	
Dry weight with Saildrive	213 kg [470 lbs]	
Environmental	EU: RCD BSO II EMC	
Engine mounting	Rubber type flexible mounting	

NOTE:

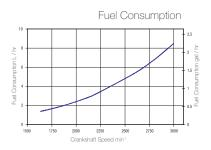
Fuel condition: Density at 15° C = 0.84 g/cm³; 1kW = 1.3596 mhp = 1.3410 HP * Fuel temperature 40° C at the inlet of the fuel injection pump [ISO 8665:2006] Technical data is according to ISO 8665: 2006

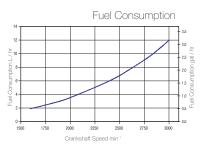












(



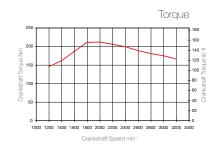
YANMAR

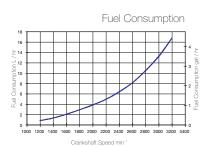




4JH5CE x SD60	4JH4-TCE x SD60-T
4-stroke, vertical, water-cooled diesel engine	4-stroke, vertical, water-cooled diesel engine
* 39.6 kW@3000 rpm [54 mhp@3000 rpm]	* 55.2 kW@3200 rpm [75 mhp@3200 rpm]
36.8 kW@2907 rpm [50 mhp@2907 rpm]	50.2 kW@3100 rpm [68 mhp@3100 rpm]
2.19 ltr [134 cu in]	1.99 ltr [122 cu in]
88 mm x 90 mm [3.46 in x 3.54 in]	84 mm x 90 mm [3.31 in x 3.54 in]
4	4, 4-valves per cylinder
Direct injection	Direct injection
Natural aspiration	Turbo charged
Electric starting 12V - 1.4 kW	Electric starting 12V - 1.4 kW
12V - 120A	12V - 120A
Fresh water cooling	Fresh water cooling
Enclosed, forced lubricating system	Enclosed, forced lubricating system
15W40	15W40
Counterclockwise viewed from flywheel side	Counterclockwise viewed from flywheel side
240 kg [529 lbs]	249 kg [549 lbs]
EU: RCD BSO II EMC	EU: RCD BSO II EMC
Rubber type flexible mounting	Rubber type flexible mounting







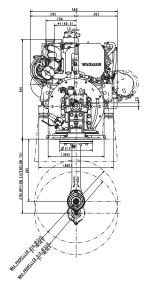


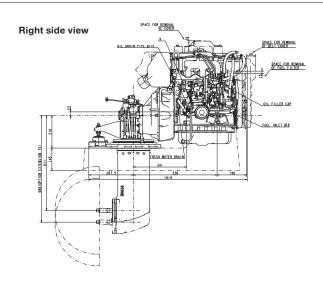


YANMAR

3JH5CE x SD60

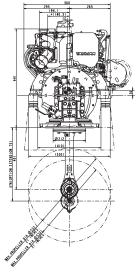
Rear view

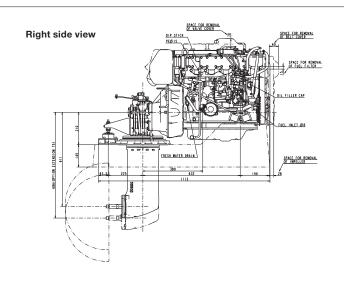




4JH5CE x SD60

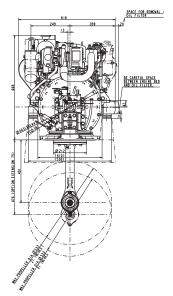
Rear view





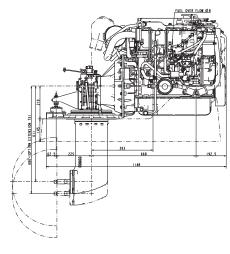
4JH4-TCE x SD60-T

Rear view



NOTE: All data subject to change without notice. Text and illustrations are not binding.

Right side view



www.yanmar.eu